



# CLASS CATALOG

ONLINE CLASSES

INSTRUCTOR-LED TRAINING

**CUSTOMIZATION** 

**CERTIFICATIONS** 

**ASSESSMENTS** 

VIRTUAL LABS



of customers who have used our online classes say the classes helped them increase productivity, cut costs or meet other business goals.

98%

of customers who have used our online classes say the classes improved their skills and knowledge.



# **MORE THAN HALF OF FORTUNE 500®** MANUFACTURING COMPANIES CHOOSE TOOLING U-SME.

We offer competency-based learning solutions focused on your performance outcomes. This catalog provides a detailed list of all our online course offerings, including over 600 classes in multiple functional areas — plus information on instructor-led training, certification programs, assessments, custom content, Virtual Labs, and learning services, such as on-site train-the-trainer programs. But we do so much more. We'll analyze needs, assess your current knowledge, and develop a program that fills the gaps. Then, we'll help you launch, track, and measure the results. From beginner to advanced, our classes will help you train your new and existing employees and build your next-generation workforce.

### **CONTENTS**

### **ONLINE CLASSES**

5 Foundational

Includes: Safety, Applied Mathematics, Workforce Essentials, Materials, Inspection, Lean, Quality

8 Machining

Includes: Abrasives, CNC: Fanuc, CNC: Haas, CNC: Mazak, Manual Machining, Metal Cutting, NIMS, Workholding

▶ 11 Electrification

Includes: Energy Storage, Electric Vehicle Manufacturing

▶ 11 Maintenance

Includes: Electrical, Mechanical, Hydraulics & Pneumatics, Rigging, Motor Controls, PLCs

▶ 13 Smart Manufacturing

Includes: Additive, Robotics, Industrial Internet of Things

▶ 15 Welding

Includes: Welding Basics, Arc Welding, GMAW, SMAW, GTAW, U/LINC

▶ 16 Stamping/Forming/Fabricating

Includes: Stamping, Press Brakes

▶ 16 Composites Processing

Includes: Composites

▶ 17 Assembly/Final Stage Processes

Includes: Adhesives, Coatings, Fasteners, Soldering

18 Design & Engineering

Includes: Design for Manufacturing, Supply Chain & Logistics

18 Leadership

Includes: Supervisor Essentials, Communication, Accounting

### TRAINING **PRODUCTS & SERVICES**

- 19 Training Packages
- 23 Learning Services
- 24 Customization
- 25 Certifications
- 30 Assessments
- 31 Support
- 31 Tooling U-SME Mobile App
- 32 Apprenticeship Program

### **VIRTUAL LABS**

20 Virtual Labs

#### INSTRUCTOR-LED

22 Instructor-Led Training



# **WE ARE YOUR TRAINING** PARTNER WITH CREDENTIALS

Over the last 90+ years, we've worked with hundreds of thousands of individuals, companies, and educational institutions. Our courses are aligned to national credentials, including Lean Certification, Additive Certification, Certified Manufacturing Associate, Certified Manufacturing Technologist, and Certified Manufacturing Engineer.

Our courses also may be mapped to individual or state curriculum requirements, quickly creating a learning road map to help position your company for the future.

### **WE'RE HERE TO HELP**

Find out how we can partner with you to develop a competency-based solution to fit your training needs and your budget.

Contact us at info@toolingu.com or call 866.706.8665.



# **FOUNDATIONAL**

Introduction to OSHA Ergonomics 102 Personal Protective Equipment 111 Noise Reduction and Hearing Conservation 121 Respiratory Safety 131 CDC Workplace Infection Safety and Prevention 135 Lockout/Tagout Procedures 141 SDS and Hazard Communication 151 OSHA Hazard Communication Labels Overview 152 Department of Transportation Hazard Communication Overview 153 Hazardous Material Handling 155 Bloodborne Pathogens 161 Walking and Working Surfaces 171 Fire Safety and Prevention 181 Flammable/Combustible Liquids 191 Hand and Power Tool Safety 201 Safety for Lifting Devices 211 Powered Industrial Truck Safety 221 High Voltage Safety 255 Confined Spaces 231 Environmental Safety Hazards 241 Arc Flash Safety 251 Fall Protection 261 Machine Guarding 271 Light Curtains Overview 275	General Safety	
Personal Protective Equipment 111 Noise Reduction and Hearing Conservation 121 Respiratory Safety 131 CDC Workplace Infection Safety and Prevention 135 Lockout/Tagout Procedures 141 SDS and Hazard Communication 151 OSHA Hazard Communication Labels Overview 152 Department of Transportation Hazard Communication Overview 153 Hazardous Material Handling 155 Bloodborne Pathogens 161 Walking and Working Surfaces 171 Fire Safety and Prevention 181 Flammable/Combustible Liquids 191 Hand and Power Tool Safety 201 Safety for Lifting Devices 211 Powered Industrial Truck Safety 255 Confined Spaces 231 Environmental Safety Hazards 241 Arc Flash Safety 251 Fall Protection 261 Machine Guarding 271	Introduction to OSHA	101
Noise Reduction and Hearing Conservation121Respiratory Safety131CDC Workplace Infection Safety and Prevention135Lockout/Tagout Procedures141SDS and Hazard Communication151OSHA Hazard Communication Labels Overview152Department of Transportation Hazard Communication Overview153Hazardous Material Handling155Bloodborne Pathogens161Walking and Working Surfaces171Fire Safety and Prevention181Flammable/Combustible Liquids191Hand and Power Tool Safety201Safety for Lifting Devices211Powered Industrial Truck Safety221High Voltage Safety255Confined Spaces231Environmental Safety Hazards241Arc Flash Safety251Fall Protection261Machine Guarding271	Ergonomics	102
Respiratory Safety131CDC Workplace Infection Safety and Prevention135Lockout/Tagout Procedures141SDS and Hazard Communication151OSHA Hazard Communication Labels Overview152Department of Transportation Hazard Communication Overview153Hazardous Material Handling155Bloodborne Pathogens161Walking and Working Surfaces171Fire Safety and Prevention181Flammable/Combustible Liquids191Hand and Power Tool Safety201Safety for Lifting Devices211Powered Industrial Truck Safety221High Voltage Safety255Confined Spaces231Environmental Safety Hazards241Arc Flash Safety251Fall Protection261Machine Guarding271	Personal Protective Equipment	111
CDC Workplace Infection Safety and Prevention Lockout/Tagout Procedures 141 SDS and Hazard Communication DSHA Hazard Communication Labels Overview Department of Transportation Hazard Communication Overview 153 Hazardous Material Handling 155 Bloodborne Pathogens 161 Walking and Working Surfaces 171 Fire Safety and Prevention 181 Flammable/Combustible Liquids 191 Hand and Power Tool Safety 201 Safety for Lifting Devices 211 Powered Industrial Truck Safety 221 High Voltage Safety 255 Confined Spaces 231 Environmental Safety Hazards 241 Arc Flash Safety 251 Fall Protection 261 Machine Guarding 271	Noise Reduction and Hearing Conservation	121
Lockout/Tagout Procedures 141 SDS and Hazard Communication 151 OSHA Hazard Communication Labels Overview 152 Department of Transportation Hazard Communication Overview 153 Hazardous Material Handling 155 Bloodborne Pathogens 161 Walking and Working Surfaces 171 Fire Safety and Prevention 181 Flammable/Combustible Liquids 191 Hand and Power Tool Safety 201 Safety for Lifting Devices 211 Powered Industrial Truck Safety 221 High Voltage Safety 255 Confined Spaces 231 Environmental Safety Hazards 241 Arc Flash Safety 251 Fall Protection 261 Machine Guarding 271	Respiratory Safety	131
SDS and Hazard Communication 151 OSHA Hazard Communication Labels Overview 152 Department of Transportation Hazard Communication Overview 153 Hazardous Material Handling 155 Bloodborne Pathogens 161 Walking and Working Surfaces 171 Fire Safety and Prevention 181 Flammable/Combustible Liquids 191 Hand and Power Tool Safety 201 Safety for Lifting Devices 211 Powered Industrial Truck Safety 221 High Voltage Safety 255 Confined Spaces 231 Environmental Safety Hazards 241 Arc Flash Safety 251 Fall Protection 261 Machine Guarding 271	CDC Workplace Infection Safety and Prevention	135
OSHA Hazard Communication Labels Overview Department of Transportation Hazard Communication Overview 153 Hazardous Material Handling 155 Bloodborne Pathogens 161 Walking and Working Surfaces 171 Fire Safety and Prevention 181 Flammable/Combustible Liquids 191 Hand and Power Tool Safety 201 Safety for Lifting Devices 211 Powered Industrial Truck Safety 221 High Voltage Safety 255 Confined Spaces 231 Environmental Safety Hazards 241 Arc Flash Safety 251 Fall Protection 261 Machine Guarding	Lockout/Tagout Procedures	141
Department of Transportation Hazard Communication Overview  153  Hazardous Material Handling  155  Bloodborne Pathogens  161  Walking and Working Surfaces  171  Fire Safety and Prevention  181  Flammable/Combustible Liquids  191  Hand and Power Tool Safety  201  Safety for Lifting Devices  211  Powered Industrial Truck Safety  225  Confined Spaces  231  Environmental Safety Hazards  241  Arc Flash Safety  251  Fall Protection  261  Machine Guarding	SDS and Hazard Communication	151
Communication Overview 153 Hazardous Material Handling 155 Bloodborne Pathogens 161 Walking and Working Surfaces 171 Fire Safety and Prevention 181 Flammable/Combustible Liquids 191 Hand and Power Tool Safety 201 Safety for Lifting Devices 211 Powered Industrial Truck Safety 221 High Voltage Safety 255 Confined Spaces 231 Environmental Safety Hazards 241 Arc Flash Safety 251 Fall Protection 261 Machine Guarding 271	OSHA Hazard Communication Labels Overview	152
Bloodborne Pathogens  161 Walking and Working Surfaces 171 Fire Safety and Prevention 181 Flammable/Combustible Liquids 191 Hand and Power Tool Safety 201 Safety for Lifting Devices 211 Powered Industrial Truck Safety 225 Confined Spaces 231 Environmental Safety Hazards 241 Arc Flash Safety 251 Fall Protection 261 Machine Guarding	·	153
Walking and Working Surfaces 171 Fire Safety and Prevention 181 Flammable/Combustible Liquids 191 Hand and Power Tool Safety 201 Safety for Lifting Devices 211 Powered Industrial Truck Safety 221 High Voltage Safety 255 Confined Spaces 231 Environmental Safety Hazards 241 Arc Flash Safety 251 Fall Protection 261 Machine Guarding 271	Hazardous Material Handling	155
Fire Safety and Prevention 181 Flammable/Combustible Liquids 191 Hand and Power Tool Safety 201 Safety for Lifting Devices 211 Powered Industrial Truck Safety 225 High Voltage Safety 255 Confined Spaces 231 Environmental Safety Hazards 241 Arc Flash Safety 251 Fall Protection 261 Machine Guarding 271	Bloodborne Pathogens	161
Flammable/Combustible Liquids  191  Hand and Power Tool Safety  201  Safety for Lifting Devices  211  Powered Industrial Truck Safety  221  High Voltage Safety  255  Confined Spaces  231  Environmental Safety Hazards  Arc Flash Safety  251  Fall Protection  261  Machine Guarding	Walking and Working Surfaces	171
Hand and Power Tool Safety  Safety for Lifting Devices  Powered Industrial Truck Safety  High Voltage Safety  Confined Spaces  Environmental Safety Hazards  Arc Flash Safety  Fall Protection  Machine Guarding  201  211  221  221  221  221  221  22	Fire Safety and Prevention	181
Safety for Lifting Devices  Powered Industrial Truck Safety  High Voltage Safety  Confined Spaces  Environmental Safety Hazards  Arc Flash Safety  Fall Protection  Machine Guarding  211  221  221  221  225  231  241  Arc Flash Safety  251  261  Machine Guarding	Flammable/Combustible Liquids	191
Powered Industrial Truck Safety 221 High Voltage Safety 255 Confined Spaces 231 Environmental Safety Hazards 241 Arc Flash Safety 251 Fall Protection 261 Machine Guarding 271	Hand and Power Tool Safety	201
High Voltage Safety 255 Confined Spaces 231 Environmental Safety Hazards 241 Arc Flash Safety 251 Fall Protection 261 Machine Guarding 271	Safety for Lifting Devices	211
Confined Spaces 231 Environmental Safety Hazards 241 Arc Flash Safety 251 Fall Protection 261 Machine Guarding 271	Powered Industrial Truck Safety	221
Environmental Safety Hazards 241 Arc Flash Safety 251 Fall Protection 261 Machine Guarding 271	High Voltage Safety	255
Arc Flash Safety 251 Fall Protection 261 Machine Guarding 271	Confined Spaces	231
Fall Protection 261 Machine Guarding 271	Environmental Safety Hazards	241
Machine Guarding 271	Arc Flash Safety	251
	Fall Protection	261
Light Curtains Overview 275	Machine Guarding	271
	Light Curtains Overview	275

Department Safety*	
Press Brake Safety	100
Welding Safety Essentials	101
Safety for Metal Cutting	101
Oxyfuel Welding Safety	105
Safety for Electrical Work	111
Safety for Mechanical Work	111
PPE for Welding	111
Safety for Composite Processing	115
Safety for Soldering	115

Stamping Safety	115
Additive Manufacturing Safety	121
Welding Fumes and Gases Safety	121
Electrical Safety for Welding	131
Rigging Inspection and Safety	131
Robot Safety	211
Safety for Assembly	211
Safety for Hydraulics and Pneumatics	211
Grinding Safety	211
Metal Cutting Fluid Safety	231
Mazak Mill: Safety for the Mill	260
Mazak Lathe: Safety for the Lathe	265
Siemens Safety Integrated for Factory Automation	360

Applied Mathematics (Formerly Shop Essentials)	
Math Fundamentals	101
Applied and Engineering Sciences	110
Math: Fractions and Decimals	111
Units of Measurement	112
Manufacturing Process Applications: Part I	124
Manufacturing Process Applications: Part II	125
Algebra Fundamentals	141
Geometry: Lines and Angles	151
Geometry: Triangles	161
Shop Geometry Overview	170
Geometry: Circles and Polygons	171
Trigonometry: The Pythagorean Theorem	201
Shop Trig Overview	210
Trigonometry: Sine, Cosine, Tangent	211
Trigonometry: Sine Bar Applications	221
Statistics	231
Concepts of Calculus	310



# TAKE AN ONLINE **CLASS FOR FREE**

learn.toolingu.com/free-trial

# FOUNDATIONAL (CONTINUED)

Workforce Essentials	•
Manufacturing	101
Careers in Manufacturing	102
Job Interview Preparation	170
Punctuality	175
Professional Communication Pitfalls**	

Induced vehicle to Discovered Duran autice	
Introduction to Physical Properties	101
Introduction to Mechanical Properties	111
Introduction to Metals	121
Introduction to Plastics	131
Metal Manufacturing	140
Introduction to Ceramics	141
Introduction to Composites	151
Polymer Composite Processes	152
Classification of Steel	201
Essentials of Heat Treatment of Steel	211
Hardness Testing	221
Ferrous Metals	231
Nonferrous Metals	241
Thermoplastics	251
Principles of Injection Molding	255

Thermosets	261
Principles of Thermoforming	265
Exotic Alloys	301

Blueprint Reading*	
Blueprint Reading	131
Types of Prints & Engineering Drawings	132
Interpreting Prints	231
Welding Symbols and Codes	231
Prints for Metal Cutting Operations	241
Electrical Print Reading	261
Symbols and Diagrams for Motors	311
Hydraulic Schematics and Basic Circuit Design	342
Pneumatic Schematics and Basic Circuit Design	352

\*Blueprint Reading Classes Are Throughout All Departments

Basic Measurement Calibration Fundamentals 111 Basics of Tolerance 121 Blueprint Reading 131 Types of Prints and Engineering Drawings 132 Hole Standards and Inspection 141 Thread Standards and Inspection 201 Nondestructive Testing 211 Interpreting Prints 231 Measuring System Analysis Measuring System Analysis 300 Introduction to GD&T 311 GD&T Applications 312 Inspecting a Prismatic Part 321 Inspecting a Cylindrical Part 331 Advanced Hole Inspection 341 Inspecting with Optical Comparators 351 Inspecting with CMMs 361 Introduction to Laser Trackers 365 Calibration and Documentation 371 Structured Light 3D Scanners 376 In-Line Inspection Applications 381	Inspection	
Basics of Tolerance 121 Blueprint Reading 131 Types of Prints and Engineering Drawings 132 Hole Standards and Inspection 141 Thread Standards and Inspection 201 Nondestructive Testing 211 Interpreting Prints 231 Measuring System Analysis 300 Introduction to GD&T 301 Major Rules of GD&T 311 GD&T Applications 312 Inspecting a Prismatic Part 321 Inspecting a Cylindrical Part 331 Advanced Hole Inspection 341 Inspecting with Optical Comparators 351 Inspecting with CMMs 361 Introduction to CMM Arms 362 Introduction to Laser Trackers 365 Calibration and Documentation 371 Structured Light 3D Scanners 376	Basic Measurement	101
Blueprint Reading Types of Prints and Engineering Drawings 132 Hole Standards and Inspection 141 Thread Standards and Inspection Surface Texture and Inspection Nondestructive Testing Interpreting Prints Measuring System Analysis Introduction to GD&T Major Rules of GD&T GD&T Applications Inspecting a Prismatic Part Inspecting a Cylindrical Part Advanced Hole Inspection Inspecting with Optical Comparators Inspecting with CMMs Introduction to Laser Trackers Calibration and Documentation Structured Light 3D Scanners 376	Calibration Fundamentals	111
Types of Prints and Engineering Drawings Hole Standards and Inspection 141 Thread Standards and Inspection 201 Nondestructive Testing Interpreting Prints Measuring System Analysis Major Rules of GD&T 301 Major Rules of GD&T 312 Inspecting a Prismatic Part Inspecting a Cylindrical Part Advanced Hole Inspection 341 Inspecting with Optical Comparators Inspecting with CMMs 361 Introduction to CMM Arms 362 Introduction to Laser Trackers 375 3D Laser Scanners 376	Basics of Tolerance	121
Hole Standards and Inspection  Thread Standards and Inspection  Surface Texture and Inspection  Nondestructive Testing  Interpreting Prints  Measuring System Analysis  Introduction to GD&T  Major Rules of GD&T  311  GD&T Applications  Inspecting a Prismatic Part  Inspecting a Cylindrical Part  Advanced Hole Inspection  Inspecting with Optical Comparators  Inspecting with CMMs  Introduction to CMM Arms  362  Introduction to Laser Trackers  Calibration and Documentation  371  Structured Light 3D Scanners  376	Blueprint Reading	131
Thread Standards and Inspection  Surface Texture and Inspection  Nondestructive Testing  Interpreting Prints  Measuring System Analysis  Measuring System Analysis  Major Rules of GD&T  Major Rules of GD&T  311  GD&T Applications  Inspecting a Prismatic Part  Inspecting a Cylindrical Part  Advanced Hole Inspection  Inspecting with Optical Comparators  Inspecting with CMMs  Introduction to CMM Arms  362  Introduction to Laser Trackers  Calibration and Documentation  371  Structured Light 3D Scanners  376	Types of Prints and Engineering Drawings	132
Surface Texture and Inspection  Nondestructive Testing  211  Interpreting Prints  231  Measuring System Analysis  300  Introduction to GD&T  301  Major Rules of GD&T  311  GD&T Applications  Inspecting a Prismatic Part  321  Inspecting a Cylindrical Part  331  Advanced Hole Inspection  341  Inspecting with Optical Comparators  Inspecting with CMMs  361  Introduction to CMM Arms  362  Introduction to Laser Trackers  365  Calibration and Documentation  371  Structured Light 3D Scanners  376	Hole Standards and Inspection	141
Nondestructive Testing  Interpreting Prints  231  Measuring System Analysis  300  Introduction to GD&T  301  Major Rules of GD&T  311  GD&T Applications  Inspecting a Prismatic Part  Inspecting a Cylindrical Part  321  Advanced Hole Inspection  341  Inspecting with Optical Comparators  Inspecting with CMMs  361  Introduction to CMM Arms  362  Introduction to Laser Trackers  375  3D Laser Scanners  376	Thread Standards and Inspection	151
Interpreting Prints  231  Measuring System Analysis  300  Introduction to GD&T  301  Major Rules of GD&T  312  Inspecting a Prismatic Part  Inspecting a Cylindrical Part  331  Advanced Hole Inspection  341  Inspecting with Optical Comparators  Inspecting with CMMs  361  Introduction to CMM Arms  362  Introduction to Laser Trackers  365  Calibration and Documentation  371  Structured Light 3D Scanners  376	Surface Texture and Inspection	201
Measuring System Analysis300Introduction to GD&T301Major Rules of GD&T311GD&T Applications312Inspecting a Prismatic Part321Inspecting a Cylindrical Part331Advanced Hole Inspection341Inspecting with Optical Comparators351Inspecting with CMMs361Introduction to CMM Arms362Introduction to Laser Trackers365Calibration and Documentation371Structured Light 3D Scanners3753D Laser Scanners376	Nondestructive Testing	211
Introduction to GD&T  Major Rules of GD&T  311  GD&T Applications  Inspecting a Prismatic Part  Inspecting a Cylindrical Part  Advanced Hole Inspection  Inspecting with Optical Comparators  Inspecting with CMMs  Introduction to CMM Arms  Calibration and Documentation  371  Structured Light 3D Scanners  376	Interpreting Prints	231
Major Rules of GD&T  GD&T Applications  312 Inspecting a Prismatic Part  Inspecting a Cylindrical Part  Advanced Hole Inspection  Inspecting with Optical Comparators  Inspecting with CMMs  Introduction to CMM Arms  362 Introduction to Laser Trackers  Calibration and Documentation  371 Structured Light 3D Scanners  376	Measuring System Analysis	300
GD&T Applications  Inspecting a Prismatic Part  Inspecting a Cylindrical Part  Advanced Hole Inspection  Inspecting with Optical Comparators  Inspecting with CMMs  Introduction to CMM Arms  Introduction to Laser Trackers  Calibration and Documentation  Structured Light 3D Scanners  312  321  321  321  321  321  321  32	Introduction to GD&T	301
Inspecting a Prismatic Part  Inspecting a Cylindrical Part  Advanced Hole Inspection  Inspecting with Optical Comparators  Inspecting with CMMs  Introduction to CMM Arms  Introduction to Laser Trackers  Calibration and Documentation  371  Structured Light 3D Scanners  376	Major Rules of GD&T	311
Inspecting a Cylindrical Part  Advanced Hole Inspection  Inspecting with Optical Comparators  Inspecting with CMMs  Introduction to CMM Arms  Introduction to Laser Trackers  Calibration and Documentation  371  Structured Light 3D Scanners  376	GD&T Applications	312
Advanced Hole Inspection 341 Inspecting with Optical Comparators 351 Inspecting with CMMs 361 Introduction to CMM Arms 362 Introduction to Laser Trackers 365 Calibration and Documentation 371 Structured Light 3D Scanners 375 3D Laser Scanners 376	Inspecting a Prismatic Part	321
Inspecting with Optical Comparators351Inspecting with CMMs361Introduction to CMM Arms362Introduction to Laser Trackers365Calibration and Documentation371Structured Light 3D Scanners3753D Laser Scanners376	Inspecting a Cylindrical Part	331
Inspecting with CMMs 361 Introduction to CMM Arms 362 Introduction to Laser Trackers 365 Calibration and Documentation 371 Structured Light 3D Scanners 375 3D Laser Scanners 376	Advanced Hole Inspection	341
Introduction to CMM Arms 362 Introduction to Laser Trackers 365 Calibration and Documentation 371 Structured Light 3D Scanners 375 3D Laser Scanners 376	Inspecting with Optical Comparators	351
Introduction to Laser Trackers 365 Calibration and Documentation 371 Structured Light 3D Scanners 375 3D Laser Scanners 376	Inspecting with CMMs	361
Calibration and Documentation 371 Structured Light 3D Scanners 375 3D Laser Scanners 376	Introduction to CMM Arms	362
Structured Light 3D Scanners 375 3D Laser Scanners 376	Introduction to Laser Trackers	365
3D Laser Scanners 376	Calibration and Documentation	371
	Structured Light 3D Scanners	375
In-Line Inspection Applications 381	3D Laser Scanners	376
	In-Line Inspection Applications	381

Lean	
Lean Manufacturing Overview	101
Continuous Process Improvement: Managing Flow	124
Continuous Process Improvement: Identifying and Eliminating Waste	125
Developing a Lean Culture	135
Total Productive Maintenance	141
5S Overview	151
Cell Design and Pull Systems	161
Intro to Six Sigma	171

Troubleshooting	181
Conducting Kaizen Events	191
SPC Overview	211
Metrics for Lean	231
Process Flow Charting	241
Strategies for Setup Reduction	251
Total Quality Management Overview	261
Management Tools: Problem Solving	270
Management Tools: Product and Process Design	275
Lean Smart Manufacturing	280
Value Stream Mapping: The Current State	301
Six Sigma Goals and Tools	310
Value Stream Mapping: The Future State	311
Maintaining a Consistent Lean Culture	330
Transforming Lean into Business Results	340
Measuring Lean Systems	350

Quality	
Quality Overview	111
ISO 9001:2015 Review	122
Approaches to Maintenance	131
Process Design and Development	133
Product Design and Development	134
Production System Design and Development	136
Equipment/Tool Design and Development	137
Quality and Customer Service	175
Conducting an Internal Audit	201
TS 16949:2009 Overview	221
IATF 16949:2016 Overview	222
Predictive Maintenance Overview	270
Failure Mode and Effects Analysis (FMEA)	280
Condition Monitoring	275

### **MACHINING**

Abrasives	
Introduction to Abrasives	101
Grinding Processes	201
Grinding Safety	211
Basic Grinding Theory	221
Basics of the Surface Grinder	231
Basics of the Cylindrical Grinder	232
Basics of the Centerless Grinder	233
Setup for the Surface Grinder	241
Setup for the Cylindrical Grinder	242
Setup for the Centerless Grinder	243
Surface Grinder Operation	251
Cylindrical Grinder Operation	252
Centerless Grinder Operation	253
Introduction to Grinding Fluids	261
Abrasive Finishing Processes	271
Grinding Variables	301
Grinding Ferrous Metals	311
Grinding Nonferrous Materials	321
Grinding Wheel Materials	331
Dressing and Truing	341
Grinding Wheel Selection	351
Grinding Wheel Geometry	361

CNC	
Introduction to CNC Machines	201
History and Definition of CNC	202
Basics of the CNC Lathe	211
Basics of the CNC Mill	212
Basics of the CNC Swiss-Type Lathe	215
Introduction to Multi-Axis CNC Machines	217
Multi-Axis CNC Operations	218
Workholding for Multi-Axis CNC Machines	219
CNC Specs for the Mill	220
Coordinates for the CNC Lathe	221
Coordinates for the CNC Mill	222
CNC Specs for the Lathe	225
Basics of G Code Programming	231
Introduction to CAD and CAM for Machining	241
Control Panel Functions for the CNC Lathe	251
Control Panel Functions for the CNC Mill	252
Offsets on the CNC Lathe	261
Offsets on the CNC Mill	262
Creating a CNC Turning Program	301
Creating a CNC Milling Program	302
Calculations for Programming the Lathe	311
Calculations for Programming the Mill	312
Canned Cycles for the Lathe	321
Canned Cycles for the Mill	322

### **COMPREHENSIVE, QUALITY CONTENT**

With over 600 unique online classes, plus instructor-led training titles and custom classes, we provide an incredibly broad catalog of manufacturing training topics. Plus, every online class has been reviewed and validated by industry experts, and every instructor-led class is delivered by experts who have been carefully vetted to ensure training is delivered by the best in industry.

CNC Controls: Fanuc	•
Fanuc Mill: Control Panel Overview	250
Fanuc Lathe: Control Panel Overview	255
Fanuc Mill: Entering Offsets	260
Fanuc Lathe: Entering Offsets	265
Fanuc Mill: Locating Program Zero	270
Fanuc Lathe: Locating Program Zero	275
Fanuc Mill: Program Execution	280
Fanuc Lathe: Program Execution	285
Fanuc Mill: Program Storage	310
Fanuc Lathe: Program Storage	315
Fanuc Mill: First Part Runs	320
Fanuc Lathe: First Part Runs	325

CNC Controls: Haas	
Haas NGC: Next Generation Control Panel Overview	101
Haas Next Generation and Classic Controls	111
Haas NGC: Entering Mill Offsets	201
Haas NGC: Entering Lathe Offsets	202
Haas NGC: Locating Program Zero on the Mill	211
Haas NGC: Locating Program Zero on the Lathe	212
Haas NGC: Program Execution	221
Haas NGC: Networking and Security	230
Haas Mill: Classic Control Panel Overview	250
Haas Lathe Classic Control Panel Overview	256
Haas Mill Classic Controls: Entering Offsets	260
Haas Lathe Classic Controls: Entering Offsets	265
Haas Mill Classic Controls: Locating Program Zero	270
Haas Lathe Classic Controls: Locating Program Zero	275
Haas Mill Classic Controls: Program Execution	280
Haas Lathe Classic Controls: Program Execution	285
Haas Mill Classic Controls: Program Storage	310
Haas Lathe Classic Controls: Program Storage	315
Haas NGC: First Part Runs	317
Haas Mill Classic Controls: First Part Runs	320
Haas Lathe Classic Controls: First Part Runs	325

CNC Controls: Mazak	
Mazak Mill: Control Panel Overview	250
Mazak Lathe: Control Panel Overview	255
Mazak Mill: Safety for the Mill	260
Mazak Lathe: Safety for the Lathe	265
Mazak Mill: Locating Program Zero	270
Mazak Lathe: Locating Program Zero	275
Mazak Mill: Entering Offsets	280
Mazak Lathe: Entering Offsets	285
Creating an EIA/ISO Program for the Mazak Mill	286
Creating an EIA/ISO Program for the Mazak Lathe	287
Creating a Mazatrol Program for the Mill	288
Creating a Mazatrol Program for the Lathe	289
Mazak Mill: Program Execution	290
Mazak Lathe: Program Execution	295
Mazak Mill: Program Storage	310
Mazak Lathe: Program Storage	315
Mazak Mill: First Part Runs	320
Mazak Lathe: First Part Runs	325

Manual Machining	
Manual Mill Basics	201
Engine Lathe Basics	211
Manual Mill Setup	221
Engine Lathe Setup	231
Benchwork and Layout Operations	241
Manual Mill Operation	251
Engine Lathe Operation	261
Holemaking on the Manual Mill	271
Threading on the Engine Lathe	301
Taper Turning on the Engine Lathe	311

# MACHINING (CONTINUED)

Metal Cutting	
Intro to EDM	100
Safety for Metal Cutting	101
Cutting Processes	111
Overview of Machine Tools	121
Intro to Screw Machining	160
Basic Cutting Theory	201
Band Saw Operation	211
Introduction to Metal Cutting Fluids	221
Metal Cutting Fluid Safety	231
Prints for Metal Cutting Operations	241
Overview of Deburring Processes	251
Toolholders for Turning	260
Laser Cutting Overview	261
Laser Cutting Applications	265
Holemaking Overview	271
Speed and Feed for the Lathe	301
High-Speed Machining	310
Speed and Feed for the Mill	311
Hard Turning	315
Cutting Tool Materials	321
Machining Titanium Alloys	325
Carbide Grade Selection	331
ANSI Insert Selection	341
Advanced Tool Materials	345
Lathe Tool Geometry	351
Mill Tool Geometry	361
Drill Tool Geometry	371
Optimizing Tool Life and Process	381
Impact of Workpiece Materials	391

NIMS	
NIMS Core Skills	111
NIMS Core Machining Skills	121
NIMS Core Milling Skills	131
NIMS Core Turning Skills	132
NIMS Core CNC Milling Skills	141
NIMS Core CNC Turning Skills	142
NIMS Core Advanced Machining Skills	151
NIMS Core Measurement and Materials Skills	211
NIMS Core Job Planning Skills	221
NIMS Core Mill Programming and Setup Skills	231
NIMS Core Lathe Programming and Setup Skills	232
NIMS Core Drill Press Skills	241
NIMS Core Grinding Skills	251
NIMS Core Manual Milling Skills	261
NIMS Core Manual Turning Skills	262

Workholding	
Introduction to Workholding	101
Supporting and Locating Principles	111
Locating Devices	121
Clamping Basics	131
Chucks, Collets, and Vises	141
Fixture Body Construction	200
Fixture Design Basics	201
Drill Bushing Selection	230

# **ELECTRIFICATION**

#### **Energy Storage** High Energy Batteries 325 Lithium-Ion Battery Handling & Safety 330

Electric Vehicle Manufacturing	
Introduction to Electric Mobility	101
Overview of Electric Vehicle Components	200
Introduction to Electric Vehicle Charging	150

# **MAINTENANCE**

Electrical Systems	
Electrical Units	101
Safety for Electrical Work	111
Introduction to Circuits	201
Introduction to Magnetism	211
DC Circuit Components	221
NEC(R) Overview	231
AC Fundamentals	241
Electrical Instruments	251
Electrical Print Reading	261
DC Power Sources	271
AC Power Sources	281
Conductor Selection	291
Wire Harness Components	295
Series Circuit Calculations	301
Parallel Circuit Calculations	311
Battery Selection	321
PCB Assemblies	297
Troubleshooting: Electrical Faults	330
Troubleshooting: Continuity Testing	340

Hydraulics & Pneumatics	
Introduction to Fluid Systems	101
The Forces of Fluid Power	201
Safety for Hydraulics and Pneumatics	211
Introduction to Hydraulic Components	221
Introduction to Pneumatic Components	231
Introduction to Fluid Conductors	241
Fittings for Fluid Systems	251
Preventive Maintenance for Fluid Systems	261
Hydraulic Power Variables	301
Hydraulic Power Sources	302

Pneumatic Power Variables	311
Pneumatic Power Sources	312
Hydraulic Control Valves	341
Hydraulic Schematics and Basic Circuit Design	342
Pneumatic Control Valves	351
Pneumatic Schematics and Basic Circuit Design	352
Piping and Instrumentation Diagrams	357
Actuator Applications	361
Hydraulic Fluid Selection	371
Contamination and Filter Selection	381
Hydraulic Principles and System Design	391

Mechanical Systems	
Introduction to Mechanical Systems	101
Safety for Mechanical Work	111
Forces of Machines	121
Power Transmission Components	201
Mechanical Power Variables	202
Lubricant Fundamentals	211
Bearing Applications	221
Spring Applications	231
Belt Drive Applications	241
Gear Applications	251
Gear Geometry	261
Clutch and Brake Applications	271

Rigging	
Introduction to Machine Rigging	111
Rigging Equipment	121
Rigging Inspection and Safety	131
Lifting and Moving Equipment	141
Rigging Mechanics	220

# MAINTENANCE (CONTINUED)

Motor Controls	
Relays, Contactors, and Motor Starters	201
Control Devices	211
Distribution Systems	221
Limit Switches and Proximity Sensors	231
Introduction to Electric Motors	301
Symbols and Diagrams for Motors	311
Logic and Line Diagrams	312
DC Motor Applications	321
AC Motor Applications	322
Specs for Servomotors	330
Solenoids	331
Timers and Counters	340
Reversing Motor Circuits	341
Motor Drive Systems and Maintenance	347
Electrical Maintenance for Motor Drive Systems	348
Mechanical Maintenance for Motor Drive Systems	349
Electronic Semiconductor Devices	350
Photonic Semiconductor Devices	355
Photoelectric and Ultrasonic Devices	365
Reduced Voltage Starting	370
Solid-State Relays and Starters	375
Deceleration Methods	380
Acceleration Methods	385

PLCs	
Introduction to PLCs	201
Hardware for PLCs	211
Basics of Ladder Logic	221
Numbering Systems and Codes	222
PLC Inputs and Outputs	231
Basic Programming for PLCs	241
PLC Counters and Timers	251
Networking for PLCs	261
Hand-Held Programmers of PLCs	280
PLC Diagrams and Programs	300
Overview of PLC Registers	305
PLC Program Control Instructions	310

Math for PLCs	320
Sequencer Instructions for PLCs	330
PLC Installation Practices	340
PID for PLCs	350
Data Manipulation	360
Shift Registers	370

PLCs: Siemens	
Basics of Siemens PLCs	200
Siemens PLC Hardware	210
Numbers, Codes, and Data Types for Siemens PLCs	220
Siemens PLC Communication	230
Siemens PLC Inputs and Outputs	240
Siemens Human Machine Interfaces	250
Siemens SIMATIC Modular PLCs	260
Siemens PLC Programming Concepts	270
Basic Ladder Diagram Programming for Siemens PLCs	280
Basic Function Block Diagram Programming for Siemens PLCs	290
Ladder Diagram Timers and Counters for Siemens PLCs	300
Function Block Diagram Timers and Counters for Siemens PLCs	310
Additional Ladder Diagram Instructions for Siemens PLCs	320
Additional Function Block Diagram Instructions for Siemens PLCs	330
Siemens SIMATIC S7-1200 PLCs	340
Siemens SIMATIC S7-1500 PLCs	350
Siemens Safety Integrated for Factory Automation	360


# **SMART MANUFACTURING**

Additive Manufacturing	
Introduction to Additive Manufacturing	111
Additive Manufacturing Safety	121
The Basic Additive Manufacturing Process	131
Additive Manufacturing Methods and Materials	141
Introduction to Hybrid Manufacturing	151
Rapid Prototyping	161
Additive Manufacturing: Prototype to Production	162
Design for Additive Manufacturing	201
Metrology for Additive Manufacturing	202
Introduction to Additive Manufacturing Software	204
Additive Manufacturing Materials Science	211
Integrating Additive Manufacturing with Traditional Manufacturing	221
Additive Manufacturing as a Secondary Process	231
Nondestructive Testing for Additive Manufacturing	241
Reverse Engineering for Additive Manufacturing	242
The Additive Manufacturing Supply Chain	251
Managing the Additive Manufacturing Supply Chain	252
Hybrid Manufacturing with Directed Energy Deposition	261
Lightweighting with Additive Manufacturing	271
Additive Manufacturing Qualification	291
Design for Fused Deposition Modeling	301
Design for Material Jetting	302
Design for Directed Energy Deposition	303
Design for Laser Powder Bed Fusion	304
Design for Vat Photopolymerization	305
Design for Binder Jetting	306
Design for Sheet Lamination	307
Setup for FDM	320
Maintenance for FDM	321
Setup for Laser Powder Bed Fusion	331
Maintenance for Laser Powder Bed Fusion**	
Setup for Vat Photopolymerization**	

Industrial Internet of Things	
Introduction to Smart Manufacturing	100
Cybersecurity for Manufacturing Basics	101
Cybersecurity for Manufacturing: Malware Overview	102
Introduction to the Industrial Internet of Things	111
Data Collection Fundamentals	121
Automatic Identification Technology	141
Augmented Worker	150
Cybersecurity for Manufacturing: Hacking Overview	201
Cybersecurity for Manufacturing: Wireless Networks	202
Cybersecurity Tools and Methods	205
Introduction to Digital Networks	221
IIoT Infrastructure for Smart Manufacturing	225
Organizing Big Data for Smart Manufacturing	227
Data Collection: Inventory and Maintenance	231
Introduction to Digital Twin	241
Introduction to Digital Thread	242
Introduction to Smart Business Strategy	251
Smart Business Strategy: Adopting Smart Manufacturing	252
Introduction to Machine Learning and Artificial Intelligence	301
Machine Learning and Artificial Intelligence Applications	302
Introduction to Production Process Modeling and Optimization	306
Leveraging Machine Learning for Process Modeling and Optimization	307
Smart Business Strategy: Data Management	311
Introduction to Integrated Systems for Smart Manufacturing	320
Integrated Management Systems Operations	322

# **SMART MANUFACTURING (CONTINUED)**

Robotics	
Introduction to Robotics	201
Robot Safety	211
Robot Applications	215
Automated Systems and Controls	216
Robot Applications: Palletizing	217
Robot Applications: Machine Tending	218
Robot Components	221
End Effectors	225
Robot Power and Drive Systems	265
Introduction to Collaborative Robots	275
Robot Axes and Pathways	280
Robot Sensors	315
Robot Control Systems	317
Vision Systems	320
Robot Troubleshooting	331
Concepts of Robot Programming	341
Robot Maintenance	355
Robot Installations	370
Network Integration for Robotic Workcells	376



### WELDING


Welding	
What Is Oxyfuel Welding?	100
Welding Safety Essentials	101
Oxyfuel Welding Safety	105
PPE for Welding	111
Welding Fumes and Gases Safety	121
Electrical Safety for Welding	131
Introduction to Welding	141
Introduction to Welding Processes	151
Math Fundamentals for Welding	161
Geometry Fundamentals for Welding	171
Material Tests for Welding	201
Welding Ferrous Metals	211
Welding Nonferrous Metals	212
Overview of Weld Types	221
Overview of Weld Defects	222
Welding Symbols and Codes	231
Fabrication Process	232
Electrical Power for Arc Welding	241
Introduction to GMAW	251

Introduction to SMAW	252
Introduction to FCAW	261
Introduction to GTAW	262
Introduction to SAW	263
Electrode Selection	270
Overview of Soldering	271
Thermal Cutting Overview	281
Oxyfuel Cutting Applications	282
Plasma Cutting	283
Introduction to Automation	291
GMAW Applications	301
Advanced GMAW Applications	302
Arc Welding Aluminum Alloys	310
SMAW Applications	311
FCAW Applications	321
GTAW Applications	331
SAW Applications	335

# INSTRUCTION ENGINEERED by LINCOLN ELECTRIC

Tooling U-SME has joined forces with Lincoln Electric to strengthen the U/LINC® Welding Curriculum Platform. Tooling U-SME now offers the U/LINC curriculum as part of its broad range of learning and development product offerings.

U/LINC® is a complete curriculum of lesson plans, videos, student handouts, tests, presentations, eLearning and more, all designed to supercharge your teaching experience and free you from curriculum development.



# STAMPING/FORMING/FABRICATING

Stamping	
Press Basics	110
Stamping Safety	115
Punch and Die Operations	120
Die Components	130
Coil Handling Equipment	140
Die Cutting Variables	200
Monitoring Press Operations	220
Guiding System Components	230
Stripper System Components	235
Coil Loading Procedures	250
Die Setting Procedures	300

Press Brake	•
Press Brake Safety	100
Press Brake Components	110
Bending Fundamentals	120
Die Bending Operations	130
Operating the Press Brake	200
Press Brake Specifications	220

# **COMPOSITES PROCESSING**

Composites	
Safety for Composite Processing	115
Overview of Composite Processes	120
Traditional Composites	125
Advanced Thermoset Resins for Composites	130
Advanced Materials for Composites	135
Introduction to Lay-up and Spray-up Molding	140
Introduction to Compression Molding	170
Surface Finishing Composites	190
Vacuum Bagging Technique: Single-sided Bagging	230
Composite Inspection and Defect Prevention	240
Repair Methods for Composites	250

of customers who have taken our online classes say they have used what they learned from the classes in their jobs.

### **ASSEMBLY/FINAL STAGE PROCESS**

Adhesives	•
Intro to Adhesive Bonding	110
Basics of the Bonding Process	120
Intro to Adhesive Properties	130
Types of Adhesives	140
Surface Preparation	210
Steps for Adhesive Application	220

Coatings	•
Intro to Coating Composition	110
Surface Preparation for Coatings	120
Processes for Applying Coatings	140
Coating Defects	150
Troubleshooting Coating Defects	170

Fasteners	
Introduction to Assembly	101
Introduction to Fastener Ergonomics	130
Properties for Fasteners	200
Safety for Assembly	211
Introduction to Fastener Threads	221
Overview of Threaded Fasteners	231
Tools for Threaded Fasteners	235
Overview of Non-Threaded Fasteners	241
Understanding Torque	245
Threaded Fastener Selection	255

Soldering	
What Is Soldering?	110
Safety for Soldering	115
Soldering Equipment	130
Soldering Applications	200
Solder and Flux Selection	210
Soldering PCBs	220
Lead-Free Soldering	230
Soldering Standards**	

### ONLINE CLASSES FOR EFFECTIVE LEARNING

Developed with the best subject-matter experts in the world, featuring engaging and interactive multimedia components. Manufacturing training topics cover beginner, intermediate, and advanced levels.

### **VIEW CLASSES BY FUNCTIONAL AREA ONLINE**

What's your specialty or area of expertise? Find exactly the classes you're seeking under our functional areas. We've categorized our 600 unique online classes and more than 200 instructor-led training classes by purpose to make it easier to find those that pertain to your specific domain. Tooling U-SME provides a broad yet deep catalog of manufacturing training topics. Plus, every class has been reviewed and validated by subject-matter experts, ensuring that our content is accurate, pertinent, and field-tested.

### **DESIGN & ENGINEERING**

Design for Manufacturing	•
Design for Manufacturing	201
Design for Cost	210
Design for Serviceability	220
Lightweighting Overview	270
Materials for Lightweighting	275

Supply Chain & Logistics	
Bill of Materials Overview	110
Introduction to Supply Chain Management	115
Introduction to the Smart Supply Chain	120

### **LEADERSHIP**

Supervisor Essentials	
Essentials of Leadership	110
Essentials of Communication	120
Managing Performance: Best Practices	130
Managing Performance: Corrective Actions	135
Basics of Manufacturing Costs	140
Introduction to Managerial Accounting	145
Conflict Resolution Principles	150
Conflict Resolution for Different Groups	155
Team Leadership	160

Manufacturing Management	180
Personal Effectiveness	190
Managing the Diverse Workplace	210
Harassment and Discrimination	215
Performance Management and the Law	230

### TRAINING PACKAGES


### A quick-start learning plan solution for manufacturing job roles

Training Packages are a series of predefined online curricula for core manufacturing job roles. The packages can be used independently or in combination to create learning roadmaps for everyone from new hires to tenured employees. Most job role packages can be completed in one year, with less than four hours a month spent online.

With our years of experience and input from manufacturing experts, we developed the most effective combination of classes for core manufacturing jobs. Our Training Packages, combined with your onthe-job training, will help you quickly create a learning road map and career paths to help position your workforce and your organization for success.

#### Flexible and Convenient

Online classes are self-paced, typically taking 60 minutes to complete. They are easily and conveniently accessible on desktops and laptops, and on tablets and phones with the Tooling U-SME app.



### Training Packages Include:

- · Predefined curriculum for each job role
- Engaging, interactive, and self-paced online classes
- Supplemental videos and a reinforcement task for each class
- Pre- or post-training knowledge assessments
- Access to Tooling U-SME's Learning Management System
- All-access Tooling U-SME license
- Designated staff to help with setup, support, and success of your program for the life of your account

### TRAINING PACKAGES AVAILABLE:

- Additive
- Assembly
- Engineering
- Forming, Fabrication, Stamping
- Machining
- Manufacturing Awareness
- Plastics Processing
- Quality
- Smart Manufacturing
- Welding

# APPLIED LEARNING THROUGH **VIRTUAL REALITY**

Just as the manufacturing industry is embracing technology to move better and faster into the future, we can optimize training by leveraging technology. Our Virtual Labs provide a structured way to set up and integrate virtual reality into your training program and support the blended learning approach of Learn-Practice-Perform.

#### LEARN

Learn new information through standard instruction

#### **PRACTICE**

Practice skills in a safe, virtual environment

#### **PERFORM**

Perform tasks and apply knowledge on the job or in the classroom

### Virtual Labs Benefits:



Personalize Learning



**Boost Retention** 



Accelerate Time to Competency



Improve Safety



Enhance Engagement



Increase Standardization



Facilitate Scalability



Reduce Costs



Raise Productivity





### **Virtual Labs List:**

Fire Safety

Inspecting Depth

Safety Awareness in Manufacturing 5S and Hand Tool Identification Inspecting Groove Width Inspecting Outer Diameters I Inspecting Outer Diameters II Lockout Tagout Procedures Inspecting Threads Sizes Inspecting Inside Diameters

Safety for Lifting and Moving Devices **Establishing Datums** 

Power Tool Safety

Rigging Equipment Safety and Inspection

Assembly with Mechanical Fasteners

Gas Metal Arc Welding (GMAW)

Shielded Metal Arc Welding (SMAW)

Additive Manufacturing: Vat Photopolymerization Setup

Additive Manufacturing: Vat Photopolymerization Post Processing

Additive Manufacturing: Fused Deposition Modeling Setup

Additive Manufacturing: Fused Deposition Modeling Post Processing

Testing an AC Induction Motor with Multimeter

Hand Tool Safety

Voltage Checks for a Variable Frequency Drive Panel

### **LEARN MORE**

To learn more about virtual reality manufacturing training benefits, implementation costs, and how to get started, visit learn.toolingu.com/vrlabs.



### **INSTRUCTOR-LED TRAINING**

Instructor-led Training offers personalized and convenient in-person training from instructors with vast experience in manufacturing. Many of our classes incorporate hands-on learning with industriallevel training equipment for a real-world experience. Instructor-led classes effectively complement eLearning to enhance comprehension and retention.

Our instructors bring deep industry knowledge and experience as well as a passion for what they teach. Tooling U-SME instructors provide a dynamic, engaging classroom experience that can be extended into the work environment. Training is highly interactive, hands-on, and personalized to your business needs.

Tooling U-SME offers more than 200 instructor-led classes, and most can be customized for your unique challenges, goals, and processes.

In-demand classes include:	
Train the Trainer: Accelerating Worker Performance	Lean Fundamentals & Certification
GD&T – Geometric Dimensioning & Tolerancing	Metallurgy Workshop
Design for Manufacturing and Assembly (DFM/DFA)	Heat Treat Workshop
Electrical Safety / Arc Flash	Additive Manufacturing Technologies & Certification



### **LEARNING SERVICES**

### Tap into the highest level of expertise in workforce development for your training needs.

Tooling U-SME works on-site with your human resources, management, and front-line team members to develop a business case for a training and development program, produces ways to close the manufacturing talent gap, and builds a training strategy that delivers measurable return on investment (ROI).

#### **Full-Service Consulting**

Whether you're looking for a strong onboarding program, unbiased qualifications, standardized on-the-job training, or an ongoing assessment of workforce capabilities, we help you build an agile, high-performing, and sustainable workforce by applying best practices in developing and qualifying workers through a fair system of measurement and validation.

Our capabilities:
Tailored Learning & Development Plans
Job Definitions
Standardized On-the-Job Training
Assessments
Workforce Analysis and Advisory Support



### **CUSTOMIZATION**

### Build a precise and effective training program tailored to your organization's unique needs.

Maximize your training investment with content developed just for your organization to meet your business objectives. Our custom classes are designed to focus on your proprietary knowledge and unique equipment, processes, challenges, and needs. Based on your existing materials, or developed from scratch, all custom classes can be offered in addition to the full Tooling U-SME catalog of classes for a robust training experience.



### **CERTIFICATIONS**

### Knowledge earned and validated

Tooling U-SME offers outcome assessments, certifications, and certificate programs that allow you to benchmark your employees' knowledge against an industry-recognized standard. Programs are developed with experienced industry professionals to test effectiveness and provide the validation you need.

#### **Lean Certification**

This industry-leading program provides educators with a comprehensive and effective roadmap for professional and workforce development that aligns with industry-recognized standards. The program is the result of a partnership among three leading nonprofit organizations — the Association for Manufacturing Excellence (AME), the Shingo Institute, and SME — that work together as the Lean Certification Alliance to set the standard for operational excellence and workforce improvement. Lean Certification not only helps individuals attain the knowledge; it validates it.

- Lean Bronze Certification focuses on the fundamentals of lean from a tactical perspective.
- Lean Silver Certification integrates lean knowledge with leadership experience.
- · Lean Gold Certification focuses on the strategic transformation of an entire enterprise.

Learn more at sme.org/LEANCert ▶

### **CERTIFICATIONS** (CONTINUED)

#### **Technical Certification**

#### Certified Manufacturing Associate (CMfgA)

The CMfgA is focused on basic manufacturing concepts, demonstrating an individual's potential for high-demand, entry-level manufacturing roles. It was designed for individuals new to manufacturing who may not currently possess enough knowledge or experience for more advanced technical certifications.

#### Learn more at sme.org/CMfgA ▶

#### Certified Manufacturing Technologist (CMfgT)

The CMfgT is an entry-level certification that benefits new manufacturing engineers and experienced manufacturers without other credentials. Pursuing a CMfgT Certification requires a minimum of four years of combined manufacturing-related education and/or work experience.

#### Learn more at sme.org/CMfgT ▶

#### Certified Manufacturing Engineer (CMfgE)

Professionals seeking CMfgE Certification must have advanced manufacturing engineering experience — a minimum of eight years of combined manufacturing-related education and/or work experience, including a minimum of four years of work experience. A professional who already holds the CMfgT can qualify with a minimum of seven years of combined manufacturing-related work experience or education.

#### Details are available at sme.org/CMfgE



#### **Additive Manufacturing Certifications**

Certification in additive manufacturing is offered through a collaborative program between Tooling U-SME and UL. Combining UL's multitiered training program and Tooling U-SME's professional certification provides a single resource from two industry leaders.


Learn more at sme.org/AMCert ▶

#### Certified Additive Manufacturing -Fundamentals (CAMF)

The CAMF is ideal for individuals who work in or seek to work in additive manufacturing roles in the automotive, aerospace, or medical equipment industries. It is also ideal for high schools and colleges as a capstone or stand-alone achievement to increase workforce readiness in additive manufacturing. The certification demonstrates knowledge of the fundamentals of additive manufacturing, including terms and definitions, software and hardware, and applications.

#### Certified Additive Manufacturing -Technician (CAMT)

The CAMT is ideal for individuals who hold a two-year associate degree in additive manufacturing or are currently enrolled in a college program, and/or have one or more years of working experience in a manufacturing-related field. The certification demonstrates knowledge of key roles and responsibilities for an additive manufacturing technician, including the additive manufacturing process chain, design for additive manufacturing, materials and process selection, secondary processes, and key safety considerations.



### **CERTIFICATIONS** (CONTINUED)

#### **Robotics Certification**

#### Robotics in Manufacturing Fundamentals (RMF)

The RMF credential is focused on the fundamentals of manufacturing robotics and provides a starting point for career pathways in the field of robotics. The credential can help individuals begin a lifelong career in an industry where there is opportunity for advancement and good-paying jobs. The industry-recognized RMF credential was developed by SME with two leading organizations in the robotics education area: Robotics Education & Competition (REC) Foundation and FIRST®. This credential is ideal for high school and college students, dislocated workers, underemployed individuals, veterans, at-risk youth and others who are seeking new employment in high-demand manufacturing jobs.

Learn more at sme.org/RMF ▶

#### **Electric Vehicle Certification**

#### **Electric Vehicle Fundamentals (EVF)**

The EVF is designed to validate competency specific to Electric Vehicle production and assembly, as well as in relevant fundamental areas, such as safety, quality, measurement, blueprint reading, and robotics. This knowledge base will prepare new learners for a number of EV positions, including assembly and technician job roles, and will allow those with experience to validate their knowledge for new responsibilities along their EV career path.

Learn more at sme.org/EVF ▶



### **SMART MANUFACTURING**

Smart Manufacturing is the information-driven, event-driven, efficient, and collaborative orchestration of business with physical and digital processes within plants, factories, and across the entire value chain. The key to successful Smart Manufacturing is creating a systematic plan enabling organizations, people, and technology to work in synergy — via processes and technology-based solutions — to reach this ideal.

The future has arrived, but many manufacturers are still struggling with adoption. This includes preparing workforces for the challenges of data-driven processes.

### Tooling U-SME can help.

Through our partnerships and collaboration with organizations like CESMII – the Smart Manufacturing Institute, the Cybersecurity Manufacturing Innovation Institute (CyManII), and the ARM (Advanced Robotics for Manufacturing) Institute, we are working to help transform the manufacturing ecosystem via:

- Online and in-person Smart Manufacturing training
- Professional certifications and career pathways
- Publications and thought leadership
- Industry events and webinars
- Full-service consultations

Learn more at toolingu.com

### **ASSESSMENTS**

### Close the skills gap to stay competitive.

Effective assessment of knowledge is a critical first step in your overall training plan.

At Tooling U-SME, we know exactly what you need. Our assessments allow you to align competencies, curriculum, and the needs of individual workers so they can study their specific courses in a self-paced learning environment. Assessment questions are derived from our extensive course libraries, which are fully mapped to our industry-proven curriculum.

Effective training establishes a baseline of knowledge for each person, compares that baseline to the knowledge and skill requirements of a role, and then applies the exact amount of training to close the gap — ensuring that the knowledge and skills have been retained and applied on the job. The bottom line is that effective assessment of knowledge is a critical step in your overall training plan.

Evaluate manufacturing technology, engineering, lean processes and practices, machining, welding, fabrication, maintenance, assembly, foundational skills, and much more using Tooling U-SME's 50+ pre-developed assessments. Or we'll work with you to develop assessments based on your specific needs.

96%

of customers who have used our online classes find the classes to be motivating and enjoyable.



# **TOOLING U-SME MOBILE APP**

### Take classes on the mobile app for anytime, anywhere training.

Tooling U-SME classes are available on a free mobile app for Android and Apple mobile devices, including tablets and phones. Access all the features of Tooling U-SME classes, including audio, videos, and interactive elements, plus real-time updates for reporting. It's the same great content available online, in a user-friendly, mobile format that delivers convenient, easily accessible training.

The Tooling U-SME app is available on iTunes, Google Play and Amazon.









# APPRENTICESHIP AND PRE-APPRENTICESHIP PROGRAMS

### Apprenticeship Frameworks pair on-the-job training with RTI, providing guided learning paths for educators and industry.

A series of predefined curricula for common apprenticeship job functions, our Apprenticeship Frameworks provide related training instruction (RTI) using Tooling U-SME online classes. These frameworks examine the necessary knowledge and skills that support common apprenticeship job functions, and provide a flexible model allowing organizations and educators to offer easily accessible solutions in alignment with business needs.

By pairing Tooling U-SME online classes as RTI with on-the-job training, trainees can complete their apprenticeships at their own pace from anywhere. Our online classes also provide trainees with the education and theory that will help them increase their success.

Our frameworks are aligned with nationally recognized Department of Labor apprenticeship programs. They are easily incorporated and mapped into your existing programs or used as a foundation for a new apprenticeship program.



### WHY TOOLING U-SME?

- · The leader in manufacturing training solutions
- Proven solutions for all sizes of manufacturers, educational institutions, workforce agencies, and government organizations
- A single partner that can assemble the resources necessary to support your initiatives
- More than 90 years of experience in providing learning services, assessment programs, and credential certifications
- Hundreds of thousands of individuals plus more than 6,000 companies and nearly 1,000 educational institutions throughout the global manufacturing community rely upon Tooling U-SME



### **UP-TO-DATE CONTENT**

We release new and updated content every month. Plus, we have hundreds of classes available in Spanish and dozens translated into simplified Chinese. To view our most current class listings, visit toolingu.com/catalog





- toolingu.com
- Facebook (facebook.com/toolingu)
- Twitter (twitter.com/toolingu)
- in LinkedIn (linkedin.com/company/toolingu-sme)

info@toolingu.com | 866.706.8665